

MLP SE – Tailored solutions for all financial questions Roadshow USA (Boston, Chicago, New York)

October 2023



Summary

- **Consistently built up MLP Group** including targeted M&A reaching effective revenue growth and revenue stabilisation **Trends boost MLP business activities**
- MLP major consulting fields meet clients needs MLP digitalisation efforts and MLP sustainability management serve customers and organisational development
- First half of 2023 shows total revenues at new all-time high of € 475.0 million, EBIT hit € 37.4 million despite challenging framework conditions, thanks to broad and strategically interlinked positioning of the Group
- Forecast for 2023 confirmed: EBIT of € 75 to 85 million in an environment that remains difficult
- Mid-term planning to the end of 2025 reaffirmed: EBIT of € 100 to 110 million with sales revenue of more than € 1.1 billion



01 MLP at a glance

Business performance H1 2023



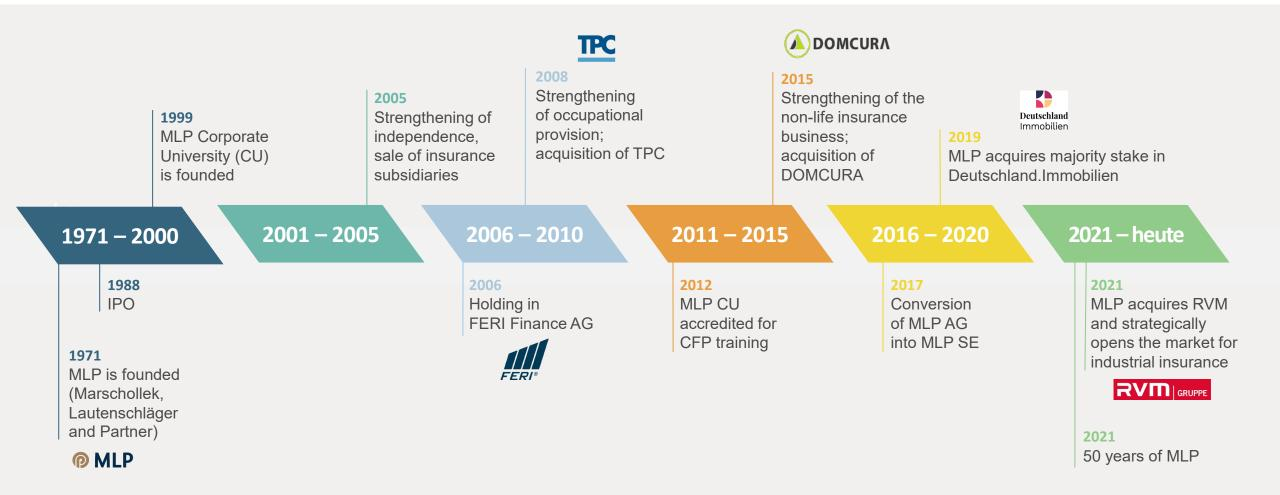


Our network provides suitable solutions for all financial matters – always committed to our clients.

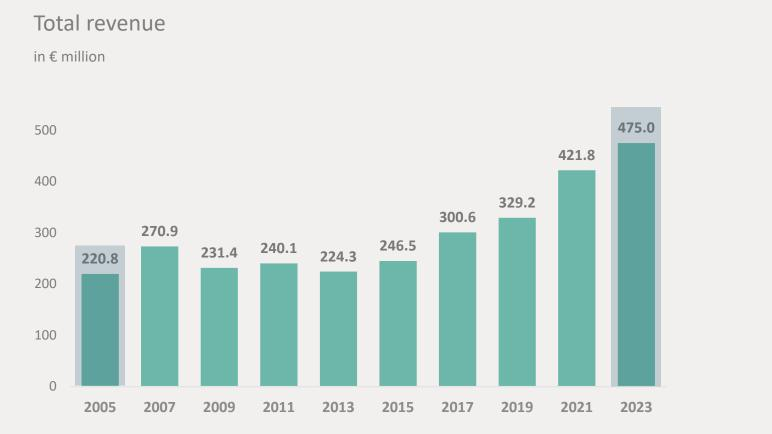
We help individuals and companies reach better decisions.

Mission MLP Group

Consistently built up MLP Group including targeted M&A

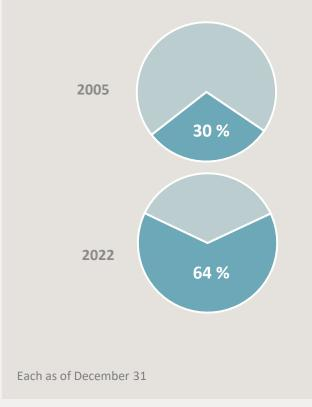


Track record of revenue growth and revenue stabilisation



Recurring revenue

Proportion of recurring revenue in %



Each as of June 30

Overall trends boost MLP business activities

Growing wealth and inheritances

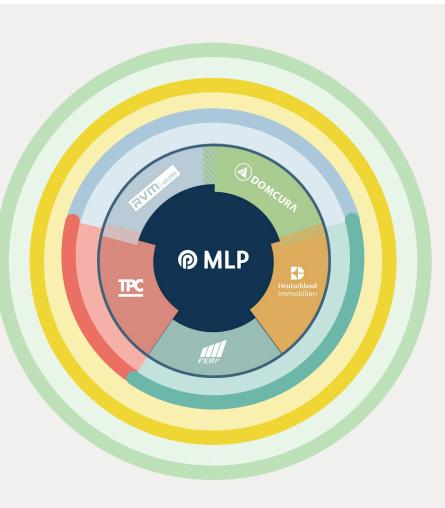
drive the need of wealth management with portfolio diversification.

Demographic development

drives the need of private and occupational provision.

Inflation

drives the need of insurance brokerage due to rising insurance premiums.



Digitalisation

drives the need of customer experience and cost efficiency.

Sustainability

drives the need of customer preferences and climate protection.

MLP major consulting fields meet clients needs

Wealth

management

- Investment management
- Investment consulting
- Expertise in alternative assets (e.g. hedge funds)
- Economic and capital market research (e.g. asset liability studies)

Old-age provision

- Life insurances and disability protection
- Occupational pension schemes
- Insurance consulting SMEs, self-employed employers (tax advisors etc.)
- Asset-liability management



Insurance

- Non-life insurance
- Health insurance
- Industrial insurance
- Underwriting for financial consultants and platforms



MLP digitalisation efforts serve customers and cost efficiency

MLP consistent digitalisation

Further digitalisation of work processes and targeted use of tools

Use of artificial intelligence and robotics in various service and communication aspects

Examination of further application fields of artificial intelligence in analysis and advisory



MLP sustainability management serves customers and climate protection

MLP group focuses on sustainability efforts

Corporate carbon footprint as basis for climate protection measures and commitment

Sustainability Policy for MLP Group

"Prime" status by ISS ESG





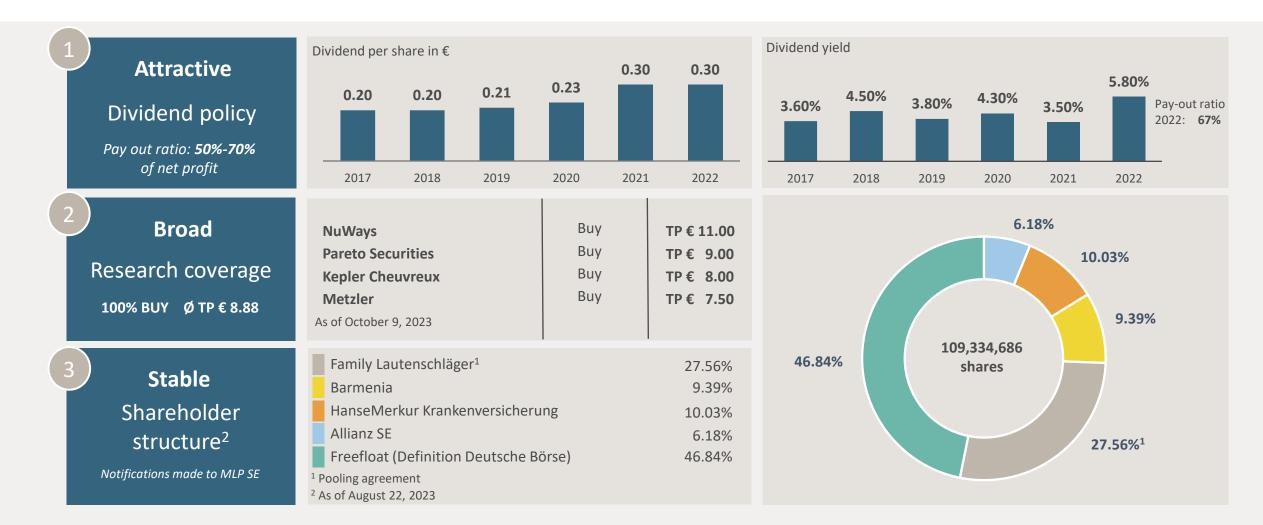
MLP customer business includes sustainability aspects

Advisory based on individual sustainability preferences of customers

Impact investing with FERI's "SDG Mapping" evaluating target funds' SDG compatibility

Product partner selection process is extended to include sustainability

MLP SE: Attractive dividend policy & valuation





MLP at a glance

O2 Business performance H1 2023

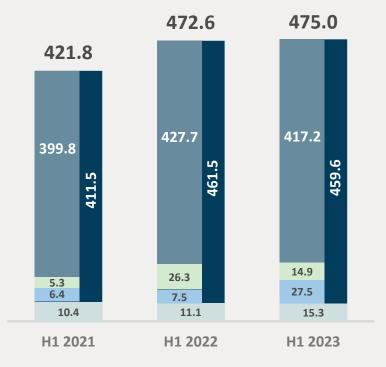




Diversified total revenue and solid EBIT

Total revenue

in € million





Income statement

in € million

	H1 2021	H1 2022	H1 2023
Total revenue	421.8	472.6	475.0
EBIT	31.4	44.1	37.4
EBT	29.7	42.7	35.1
Net profit	21.2	31.0	23.6

EBIT H1 2023 below strong previous year due to one-off effect (€ -2.8 million) and difficult real estate markets, however **far above level in H1 2021**

Broad positioning is securing stability of overall business

Revenue in € million



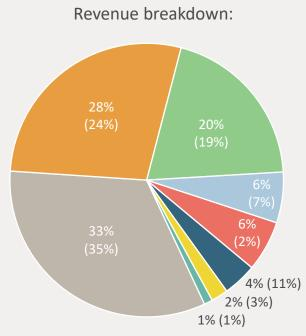
Wealth management H1: 150.3 (161.4) | -7%

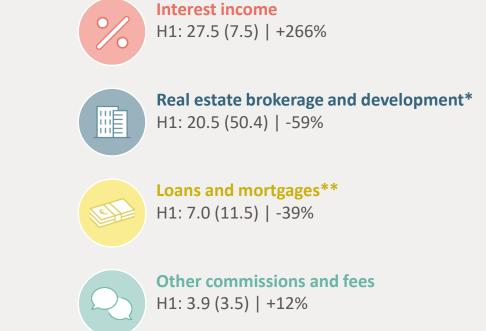
Non-life insurance H1: 127.8 (112.8) | +13%

C H

Old-age provision H1: 93.2 (86.3) | +8%

Health insurance H1: 29.6 (28.1) | +5%



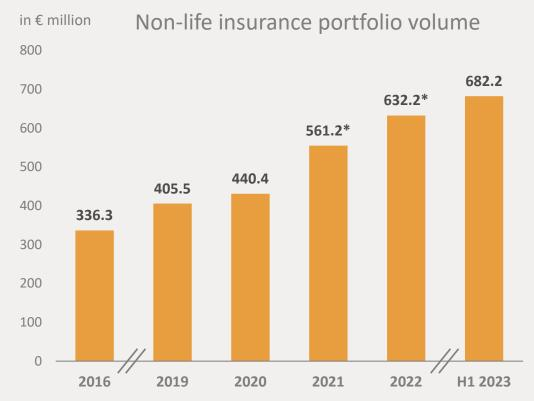


* of which real estate development: H1 2023: € 14.9 Mio. (H1 2022: € 26.3 Mio.) | **without MLP Hyp

New record levels in key figures



As of December 31, H1 2023 as of June 30



As of December 31, H1 2023 as of June 30

*incl. first-time consolidation of the companies in the Industrial Broker segment; among them RVM Group as of April 1, 2021

Growth in family and corporate/institutional clients







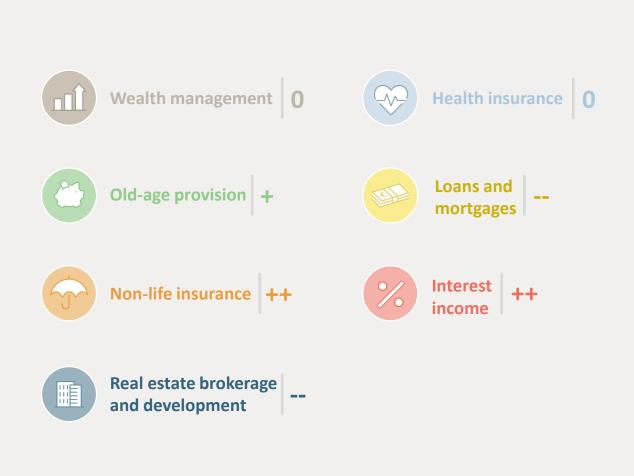
MLP at a glance

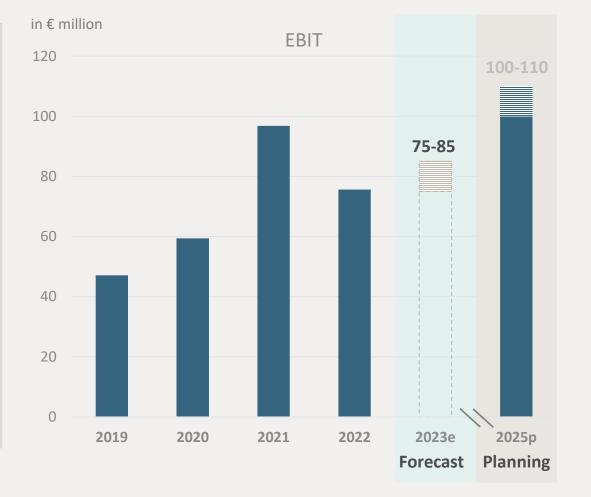
Business performance H1 2023





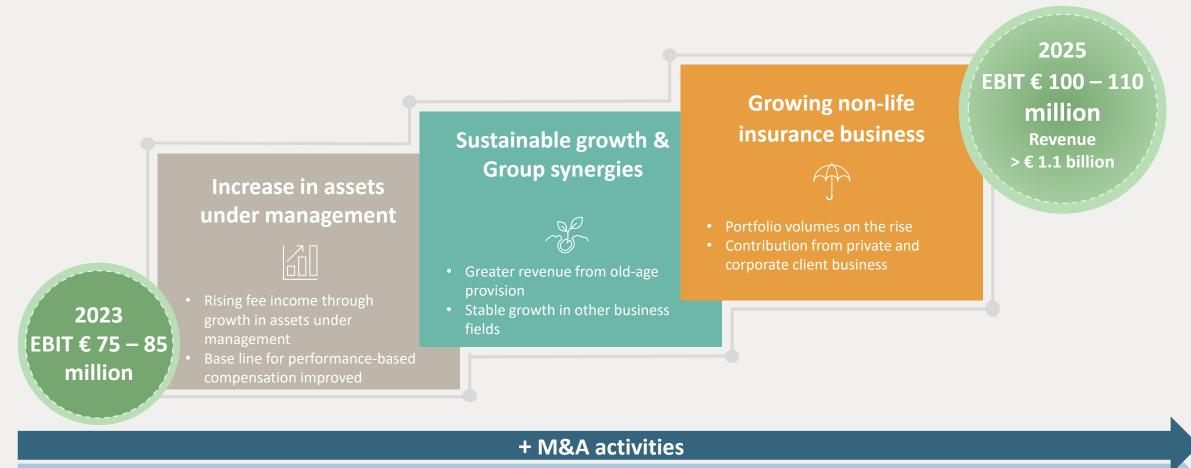
Forecast 2023





very positive : ++, positive: +, neutral: 0, negative: -, very negative: --

Planning 2025: EBIT and sales revenue reach the next level



Supported by enhanced cost efficiency

Thanks for your attention!

If you have any questions, please do not hesitate to contact us.

Financial calendar 2023

November 9, 2023

Publication of the results for the first nine months and the third quarter 2023

November 28, 2023

Deutsches Eigenkapitalforum 2023 Frankfurt

Alte Heerstraße 40 69168 Wiesloch

 $(\bigcirc$

+ 49 6222 • 308 • 8320

investorrelations@mlp.de

mlp-se.com

Appendix

<u>01</u> MLP at a glance

Overview of MLP Group with its strong brands: Consulting fields and segments

Segments ¹ Consulting fields	Financial consulting	Banking	FERI	DOMCURA	Deutschland. Immobilien	Industrial Broker
Wealth management	@ MLP	@ MLP	FERI			
Old-age provision ²	MLP TPC					
Non-life insurance	@ MLP			DOMCURA		
Health insurance	MLP TPC					
Real estate brokerage	@ MLP				Deutschland Immobilien	
Real estate development					Deutschland Immobilien	
Interest income		@ MLP				
Loans and mortgages	@ MLP	@ MLP				

¹ Overview is shown without segment Holding, which does not have active operations

² Private and occupational old-age provision

01 MLP at a glance

:pxtra – digital platform for employee benefits



The employer specifies the level of the budget and available benefit mix Employees pick their own package of desired benefits

Implementation and administration are straightforward and legally watertight thanks to use of a digital platform

Offers

from



- Mobility: job bike, public transport ticket
- Communication: hardware, internet costs
- Family & day-to-day: childcare costs, discounted meals
- Health & welfare: occupational pension provision, occupational health insurance

All-in-one digital solution for selection and management of additional benefits that employers offer their workforce

<u>01</u> MLP at a glance

New direct client support: "MLP Choice"



- All consultant clients have their own personal MLP consultant
- Contact can be either in person on site or virtually
- Consultant clients receive comprehensive advice from their MLP consultant

Clients can revert back to personal consultant support at any time



- The contacts for direct clients are the **Choice Experts**
- Contact can be either virtually or by telephone

Direct clients get in touch with the **corresponding specialists** for help on any specific issue

Automated, data-based contacting with clients via Contact Manager,

for example if insurance cover is about to expire

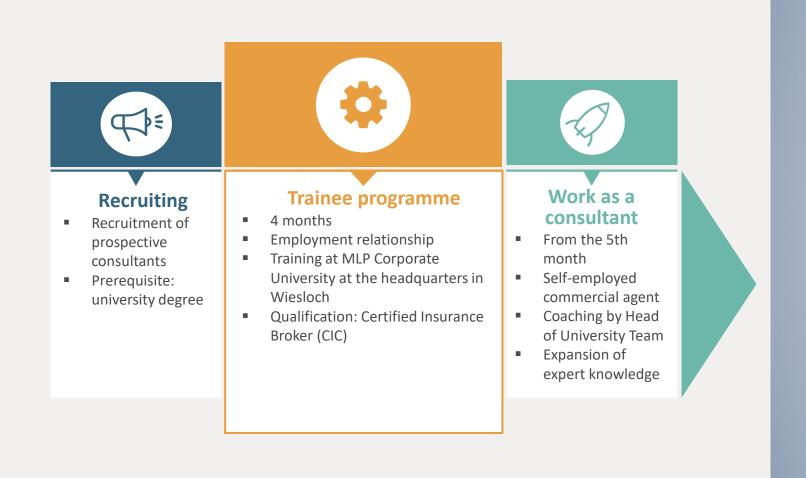
Autonomous contract conclusion by clients for selected products from the non-life insurance segment



Further development and networking in all MLP systems

<u>01</u> MLP at a glance

New trainee programme simplifies entry into the consultant role



Quality-assured consultancy thanks to

- continuous further training at the multi-accredited and certified MLP Corporate University
- an objective and transparent partner and product selection process that was recently extended to include sustainability features
- extensive knowledge sharing between the specialists within the MLP Group

02 Business performance H1 2023

H1: EBIT at € 37.4 million

Income statement

in € million

	H1 2022	H1 2023	Change in %
Total revenue	472.6	475.0	+0.5
EBIT	44.1	37.4	-15.1
Finance cost	-1.4	-2.4	-73.4
EBT	42.7	35.1	-17.9
Taxes	-11.7	-11.4	+2.3
Net profit	31.0	23.6	-23.8
EPS in € (diluted/basic)	0.28	0.24	-14.3

02 Business performance H1 2023

Strong balance sheet structure

Statement of financial position

in € million

Assets	Dec. 31, 2022	June 30, 2023
Intangible assets	234.5	231.7
Financial assets	243.6	185.8
Receivables from clients in the banking business	1,149.3	1,211.7
Receivables from banks in the banking business	753.2	789.3
Other receivables and assets	237.7	222.0
Cash and cash equivalents	961.2	953.1
Liabilities and shareholders' equity		
Shareholders' equity	525.5	547.1
Provisions	97.6	85.6
Liabilities due to clients in the banking business	2,633.5	2,660.5
Liabilities due to banks in the banking business	137.0	139.1
Other liabilities	353.1	322.6
Balance sheet total	3,784.6	3,799.4

Key figures as o	f June 30, 2023
------------------	-----------------

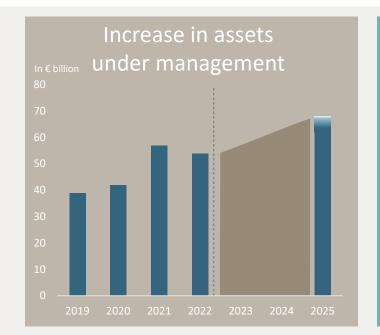
MLP Group

Equity ratio: 14.4% Return on equity*: 4.5% Net liquidity: € 179.3 million

MLP Financial holding group

Core capital ratio: 20.5% Liquidity Coverage Ratio (LCR): 881%

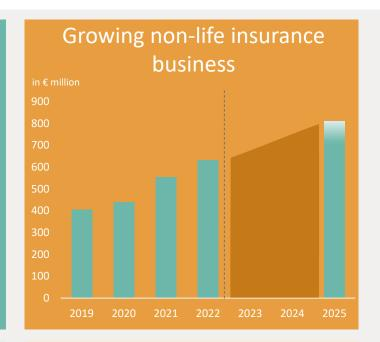
Growth to next EBIT level in 2025: Success factors







- Contribution of institutional and private clients
- Young segment broke even in 2021 / further growth in old-age provision thanks to experienced consultants
- Ongoing recovery in occupational provision
- Sustainable growth in all parts of the Group, including the real estate business



- Portfolio volumes of between € 730 and 810 million planned by the end of 2025
- Further organic growth in MLP's private client business, at DOMCURA, as well as in the RVM Group