

# MLP SE – Tailored solutions for all financial questions Virtual Roadshow London

September 2023



### **Summary**

- Further optimised positioning of the MLP Group –
  Pronounced stability with further growth potential derived from the business model, strengthened synergies and digital focus within the MLP Group
- First half of 2023 shows total revenues at new all-time high of € 475.0 million, EBIT hit € 37.4 million despite challenging framework conditions, thanks to broad and strategically interlinked positioning of the Group
- Forecast for 2023 confirmed: EBIT of € 75 to 85 million in an environment that remains difficult
- Mid-term planning to the end of 2025 reaffirmed: EBIT of € 100 to 110 million with sales revenue of more than € 1.1 billion



01 MLP at a glance

### Business performance H1 2023





Our network provides suitable solutions for all financial matters – always committed to our clients.

# We help individuals and companies reach better decisions.

**Mission MLP Group** 

# Expertise and networking create exceptional added value

#### Wealth management

- Investment management
- Investment consulting
- Expertise in alternative assets (e.g. hedge funds)
- Economic and capital market research (e.g. asset liability studies)

#### Old-age provision

- Life insurances and disability protection
- Occupational pension schemes
- Insurance consulting SMEs, self-employed employers (tax advisors etc.)
- Asset-liability management

#### Insurance

#### • Non-life insurance

- Health insurance
- Industrial insurance
- Underwriting for financial consultants and platforms

#### **Real estate**

#### • Real estate investing

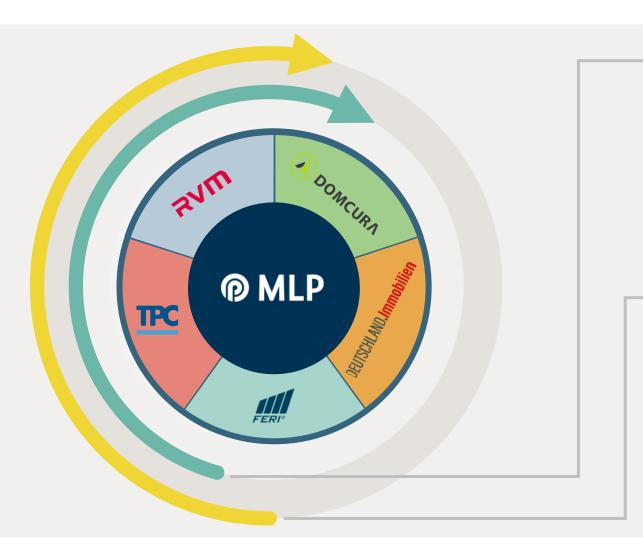
- Direct brokerage
- Market place for investment properties (all asset classes)
- Development and sale of senior citizen apartments



MLP



# MLP Group: Strengthened synergies, digital focus



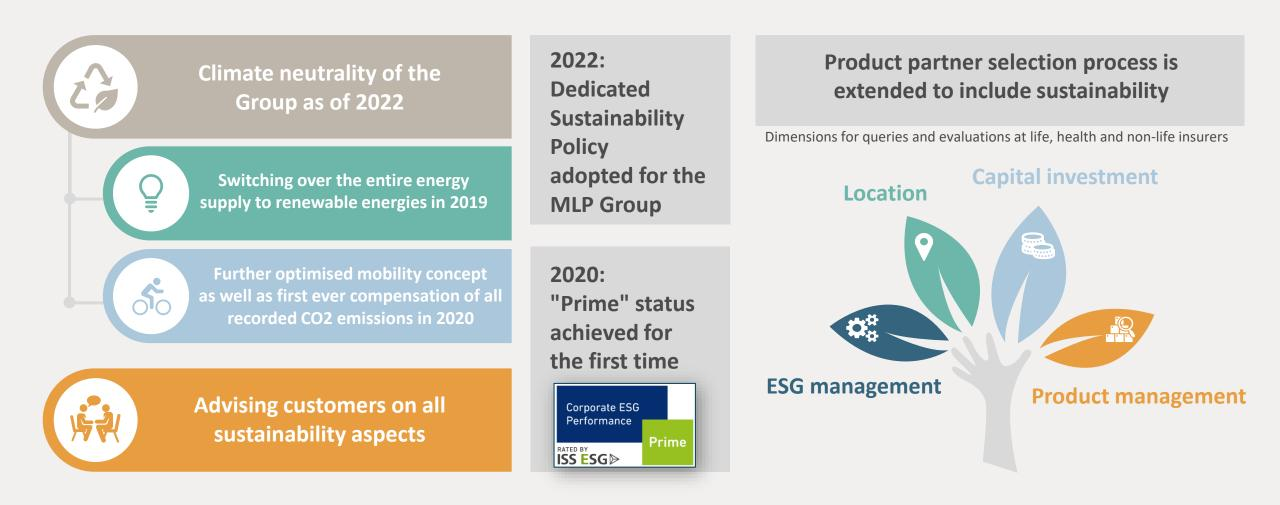
#### Greater depth of value added in the Group

- Mutual support through brand and know-how transfer in the Group
- Economies of scale and expanded client base
- Direct support for consulting processes by specialists
- Sales revenue synergies through interaction of the companies with their core competencies and client bases

#### **Consistent digitalisation**

- Further digitalisation of work processes and targeted use of tools
- Examination and use of artificial intelligence in all parts of the Group
- New business areas with a digital focus, such as
  - Platform for employee benefits (":pxtra")
  - New direct client support ("MLP Choice")
  - Crypto currencies via the MLP client portal

# Sustainability management becoming more important



### **MLP SE: Attractive dividend policy & valuation**





MLP at a glance

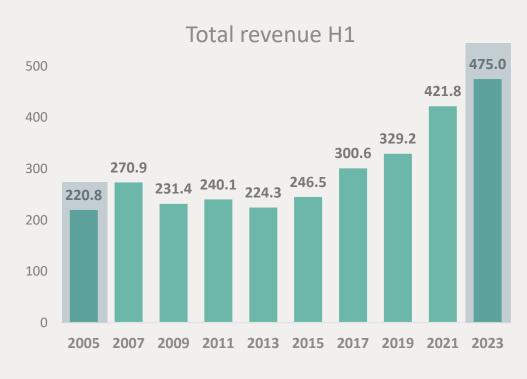


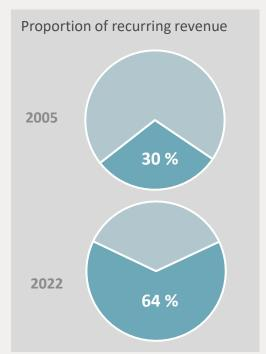




### **Total revenue hits new record level**

in € million





	H1 2021	H1 2022	H1 2023
Total revenue	421.8	472.6	475.0
EBIT	31.4	44.1	37.4
EBT	29.7	42.7	35.1
Net profit	21.2	31.0	23.6

EBIT H1 2023 below strong previous year due to one-off effect (€ -2.8 million) and difficult real estate markets, however far above level in H1 2021

Each as of June 30

Each as of December 31



# Broad positioning is securing stability of overall business

Revenue in € million



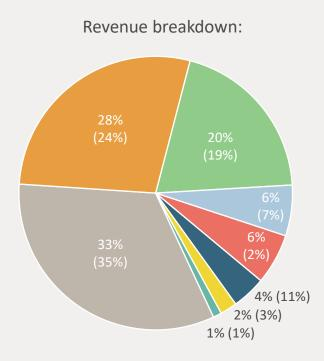
Wealth management H1: 150.3 (161.4) | -7%

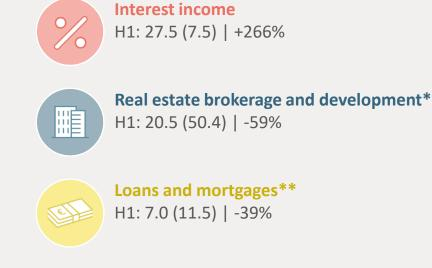
Non-life insurance H1: 127.8 (112.8) | +13%

2

**Old-age provision** H1: 93.2 (86.3) | +8%

Health insurance H1: 29.6 (28.1) | +5%



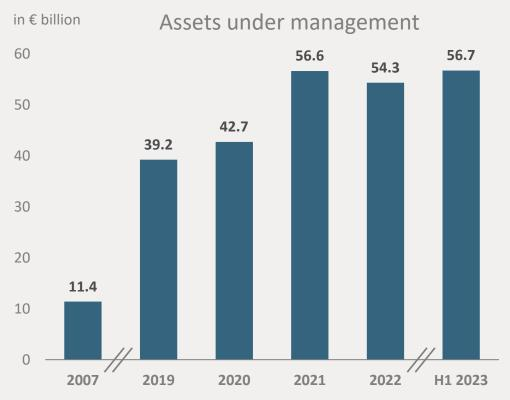


**Other commissions and fees** H1: 3.9 (3.5) | +12%

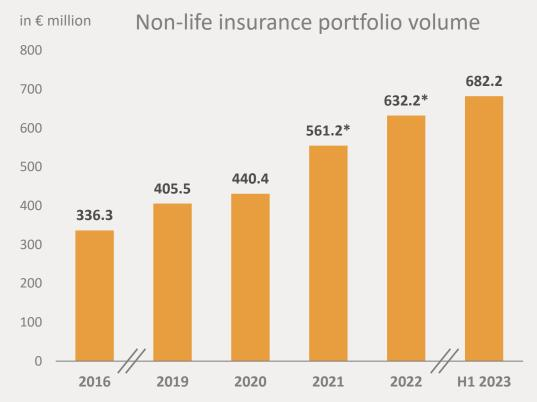
Previous year's values in brackets

\* of which real estate development: H1 2023: € 14.9 Mio. (H1 2022: € 26.3 Mio.) | \*\*without MLP Hyp

### New record levels in key figures



As of December 31, H1 2023 as of June 30



As of December 31, H1 2023 as of June 30

\*incl. first-time consolidation of the companies in the Industrial Broker segment; among them RVM Group as of April 1, 2021

# **Growth in family and corporate/institutional clients**





**MLP** 



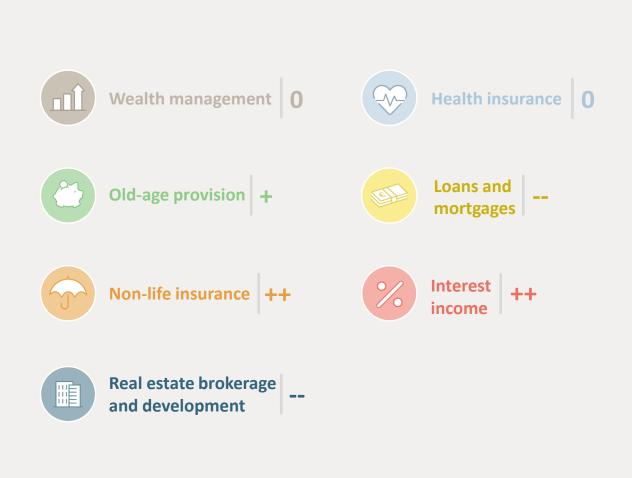
MLP at a glance

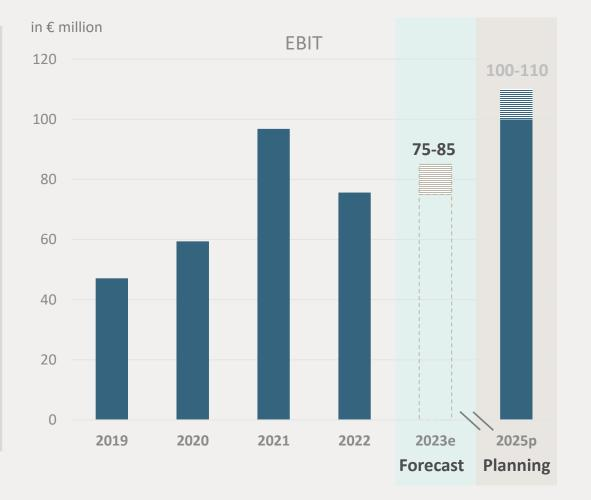
### Business performance H1 2023





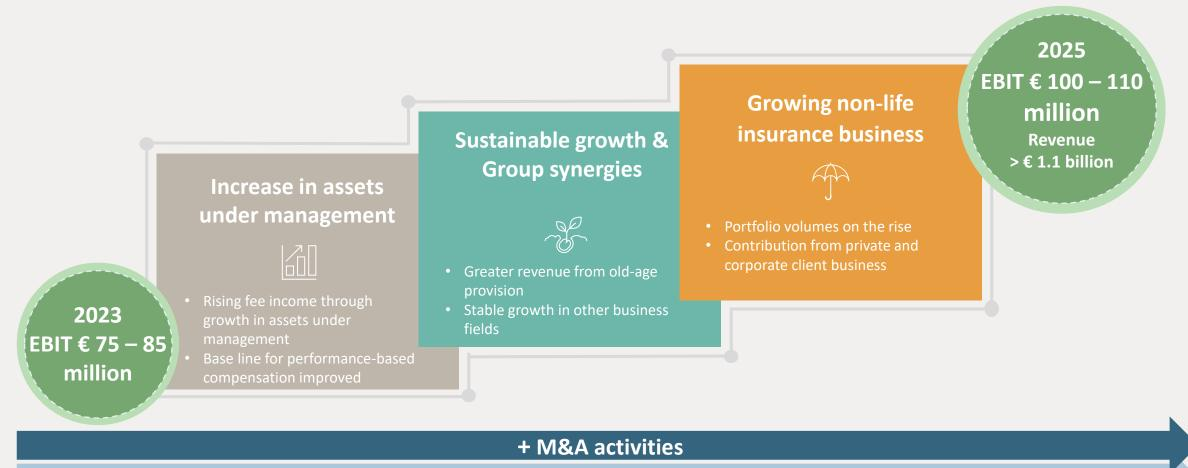
### Forecast 2023





very positive : ++, positive: +, neutral: 0, negative: -, very negative: --

# Planning 2025: EBIT and sales revenue reach the next level



Supported by enhanced cost efficiency

# **Thanks for your attention!**

If you have any questions, please do not hesitate to contact us.

**Financial calendar 2023** 

October 16-18, 2023 Roads

023 Roadshow USA (Boston, Chicago, New York)

November 9, 2023

Publication of the results for the first nine months and the third quarter 2023

November 28, 2023 Deutsches Eigenkapitalforum 2023 Frankfurt

Alte Heerstraße 40 69168 Wiesloch

 $(\bigcirc$ 

+ 49 6222 • 308 • 8320

investorrelations@mlp.de

mlp-se.com

# Appendix

#### **<u>01</u>** MLP at a glance

### **Overview of MLP Group with its strong brands: Consulting fields and segments**

Segments <sup>1</sup> Consulting fields	Financial consulting	Banking	FERI	DOMCURA	Deutschland.Immobilien	Industrial Broker
Wealth management	@ MLP	@ MLP	FERI			
Old-age provision <sup>2</sup>	@ MLP TPC					
Non-life insurance	@ MLP			DOMCURA		RVM
Health insurance	MLP					
Real estate brokerage	@ MLP				DEUTSCHLAND. <b>Immobilien</b>	
Real estate developmen					DEUTSCHLAND.Immobilien	
Interest income		@ MLP				
Loans and mortgages	@ MLP	@ MLP				

<sup>1</sup> Overview is shown without segment Holding, which does not have active operations <sup>2</sup> Private and occupational old-age provision

#### **01** MLP at a glance

### :pxtra – digital platform for employee benefits

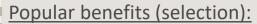


The employer specifies the level of the budget and available benefit mix Employees pick their own package of desired benefits

Implementation and administration are straightforward and legally watertight thanks to use of a digital platform

Offers

from



- Mobility: job bike, public transport ticket
- Communication: hardware, internet costs
- Family & day-to-day: childcare costs, discounted meals
- Health & welfare: occupational pension provision, occupational health insurance

All-in-one digital solution for selection and management of additional benefits that employers offer their workforce



#### **<u>01</u>** MLP at a glance

### New direct client support: "MLP Choice"



- All consultant clients have their own personal MLP consultant
- Contact can be either in person on site or virtually
- Consultant clients receive comprehensive advice from their MLP consultant

Clients can revert back to personal consultant support at any time

- The contacts for direct clients are the **Choice Experts**
- Contact can be either virtually or by telephone

Direct clients get in touch with the **corresponding specialists** for help on any specific issue

Automated, data-based contacting with clients via Contact Manager, for example if insurance cover is

about to expire

Autonomous contract conclusion by clients for selected products from the non-life insurance segment

# PMLP Choice

Further development and networking in all MLP systems

#### **<u>01</u>** MLP at a glance

# New trainee programme simplifies entry into the consultant role



### Quality-assured consultancy thanks to

- continuous further training at the multi-accredited and certified MLP Corporate University
- an objective and transparent partner and product selection process that was recently extended to include sustainability features
- extensive knowledge sharing between the specialists within the MLP Group

**02** Business performance H1 2023

### H1: EBIT at € 37.4 million

Income statement

in € million

	H1 2022	H1 2023	Change in %
Total revenue	472.6	475.0	+0.5
EBIT	44.1	37.4	-15.1
Finance cost	-1.4	-2.4	-73.4
EBT	42.7	35.1	-17.9
Taxes	-11.7	-11.4	+2.3
Net profit	31.0	23.6	-23.8
EPS in € (diluted/basic)	0.28	0.24	-14.3

**02** Business performance H1 2023

### **Strong balance sheet structure**

Statement of financial position

in € million

Assets	Dec. 31, 2022	June 30, 2023		
Intangible assets	234.5	231.7		
Financial assets	243.6	185.8		
Receivables from clients in the banking business	1,149.3	1,211.7		
Receivables from banks in the banking business	753.2	789.3		
Other receivables and assets	237.7	222.0		
Cash and cash equivalents	961.2	953.1		
Liabilities and shareholders' equity				
Shareholders' equity	525.5	547.1		
Provisions	97.6	85.6		
Liabilities due to clients in the banking business	2,633.5	2,660.5		
Liabilities due to banks in the banking business	137.0	139.1		
Other liabilities	353.1	322.6		
Balance sheet total	3,784.6	3,799.4		

#### **MLP Group**

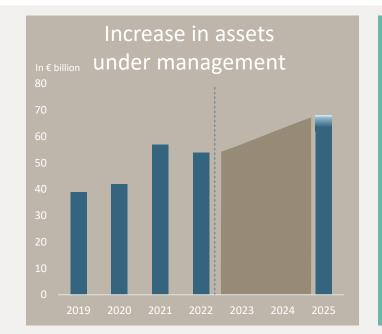
Equity ratio: 14.4% Return on equity\*: 4.5% Net liquidity: € 179.3 million

#### **MLP Financial holding group**

Core capital ratio: 20.5% Liquidity Coverage Ratio (LCR): 881%

\*not annualized

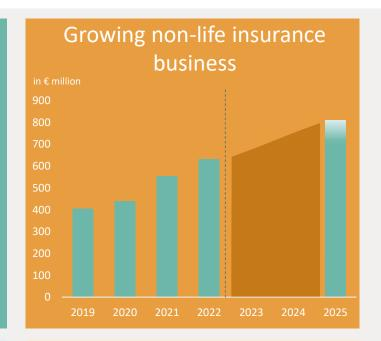
### **Growth to next EBIT level in 2025: Success factors**







- Contribution of institutional and private clients
- Young segment broke even in 2021 / further growth in old-age provision thanks to experienced consultants
- Ongoing recovery in occupational provision
- Sustainable growth in all parts of the Group, including the real estate business



- Portfolio volumes of between € 730 and 810 million planned by the end of 2025
- Further organic growth in MLP's private client business, at DOMCURA, as well as in the RVM Group